Pilot Activity on Plastic Waste Management in Padang City, Indonesia

Building a Foundation for Collaborative work through **Digital Integration**

Miho Hayashi

Programme Manager Sustainable Consumption and Production Unit



Plastic Waste Crisis in Indonesia

Key Facts:

•Second-largest contributor to plastic waste globally •10 million tons of plastic waste generated annually, with 3.2 million tons ending up in the ocean.

Challenges:

Inadequate waste management infrastructure.
Low recycling rates (<10%)
Heavy reliance on single-use plastics.
Etc.

Environmental Impacts:

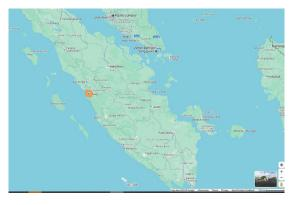
Marine life endangered by ingestion and entanglement.
Microplastics infiltrating food chains and water supplies.
Harmful economic effects on tourism and fisheries.

INDONESIA'S PLASTIC WASTE PROBLEM Indonesia is second only to China as the world's largest contributor to plastic pollution Top sources of plastic trash in the world's oceans million metric tons per year China 8.82 Indonesia 3.22 1.88 **Philippines** 1.83 Vietnam Four of Indonesia's rivers rank among the top 20 most polluted rivers in the world Indonesia has set a target to reduce plastic waste by ms.

The Asean Post: Scavengers collect valuable waste at Sidoarjo garbage dump in East Java, on 5 June, 2018

IGES Institute for Global Environmental Strategies

Waste Management in Padang




Population: 925K

Waste generation: 647 t/d

- Food waste: 63%
- Green waste: 6.6%
- Plastic: 12.4%
- Paper/cardboard: 6%
 Waste dumped: 74% (478 t/d)
 Recycling + Composting : 7% (49 t/d)
 Burning: 12% (76 t/d)
- The disposal site is reaching its capacity + No alternative land is available
- Waterways such as river becomes littering points → clog of drainage, plastic pollution,
 - → reduce the amount of waste that is transported to the final disposal site (TPA)
 - → Increase plastic waste collection and reduce plastic litters through expansion of waste collection coverage



Action Plan on Integrated Solid Waste Management in Padang City (2023-2030)



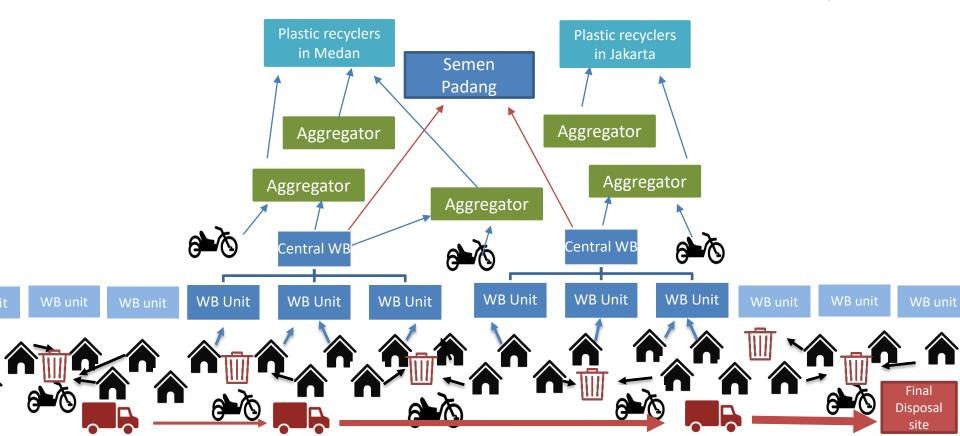
ISWM action plan (2023-2030) developed in 2022

Objectives

- Enhance waste separation to achieve a 30% waste reduction at the source
- Increase organic waste reduction to 10% (Baseline in 2021: 0.4%)
- 3. Increase inorganic waste recycling and recovery to 20% (Baseline in 2021: 7.1%)
- 4. Reduce unmanaged waste that leaks to the environment to 10% (Baseline in 2021: 20.20%)
- Enhance institutional capacity for better SWM with the focus on monitoring and evaluation (M&E) and collaboration with other partners

Current Recycling Flow in Padang

Recyclable at High value



Key Actor: Waste Bank (WB)

Waste Bank is a facility where people can deposit sorted <u>valuable waste</u> in exchange for economic value with the 3R principle (Reduce, Reuse, and Recycle), as a means of education, change behavior, circular economy



www.iges.or.jp

Purpose of Waste Bank

- Reducing Waste Generation
- Increasing Environmental Awareness
- Providing Economic Benefits for Community



Key Actor: Waste Aggregator (1)



Eco Tuah Sakato (Ecoahto)

Key Actor: Waste Aggregator (2)





NO RECYCLING FACILITY in Pandang

www.iges.or.jp

Transport to Recyclers in Medan (770km, 17h30m) or Jakarta (1,300km, 27h)

We want more plastic waste!





Key Actor: RDF Off-taker

SEMEN PADAN

SEMEN PADANG FACTORY

Construction of RDF Facilities

Final disposal site

±15 KM

Co-Firing Demands: 5% (225-250 Tons/Day) Already Obtain 60 Tons There are still opportunities for RDF Products (±165 Tons/Day) Caloric Requirements : 3000

We want more plastic waste!

 Off Taker RDF
 We want more biomass waste!

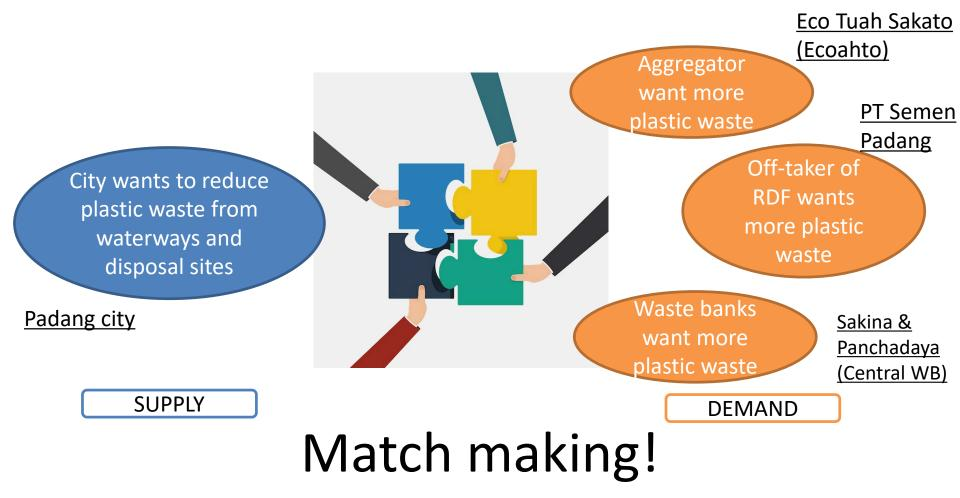
 vosal site
 ELECTRICAL COMPANY

 ±48.6 KM
 ELECTRICAL COMPANY

 • Haready Obtain 30 Tons

 <t





Enhancement of Institutional Capacity of WB

Garbage becomes a problem

Waste becomes **BUSINESS OPPORTUNITIES!**

182 waste banks registered, BUT only 82 are active

Challenges

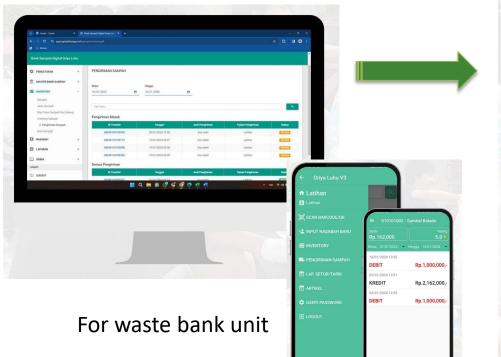
- slow manual recording
- risk of data loss
- a lack of transparency that reduces public trust
- Absence of collection vehicles
- Lack of business mind
- Lack of awareness about source separation

- 1. Digital Tool by
- Griya Luhu Gianyar
 Bali
- Time efficiency 个 Data transparency 个 Data security 个 Motivation 个 Monitoring 个

- 2. Coordination by Andalas University
- **3. Education through Waste Banks**

Feature of Digital Apps

For admin (central waste bank)





oDD≣

MASTER BANK SAMPAH

Feature to set up, edit and delete unit waste bank accounts.

www.iges.or.jp

INVENTORY

Features to manage categories and types of waste, incoming goods inventory, and sales notes.

CUSTOMERS

A feature that shows all customers registered at all unit waste banks.

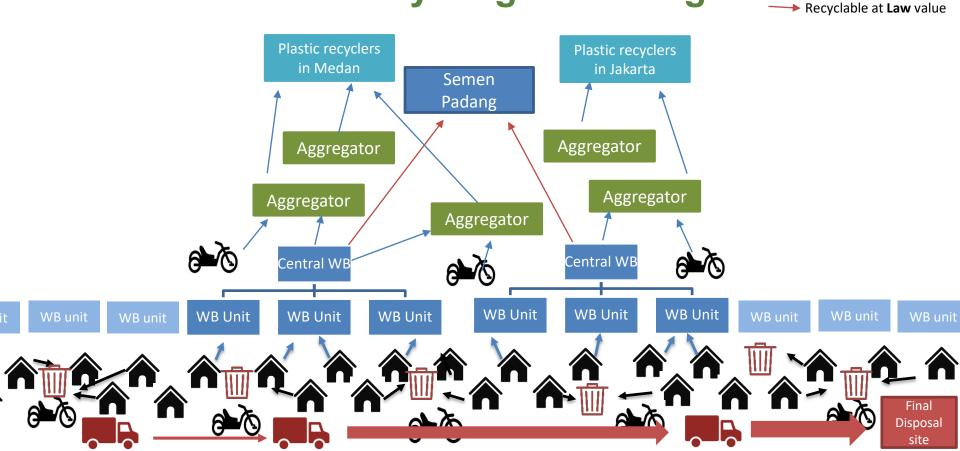
REPORTS A

feature that provides all reports needed by a waste bank.

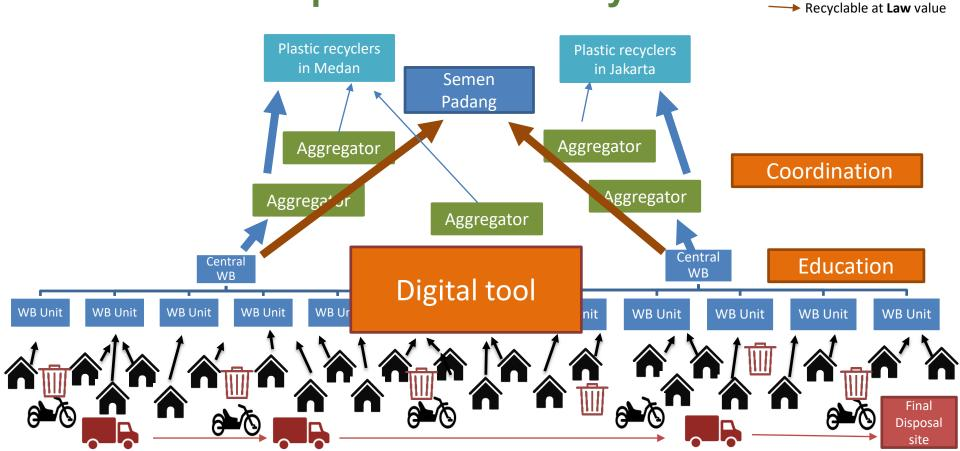
13

Recyclable at High value

Current Plastic Recycling in Padang



Concept of Pilot Activity



Recyclable at High value

Stay Tuned! We will report the result of pilot activity around the end of the year 2025

If you want to get updated news from CCET, please subscribe CCET newsletter through <u>ccet-info@iges.or.jp</u>

Any other questions, please contact <u>miho.hayashi@iges.or.jp</u>